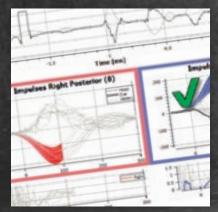
EyeSeeCam Video Head Impulse Test (vHIT)

vHIT from Interacoustics

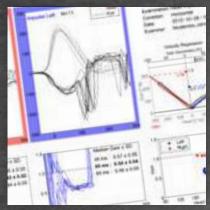




vHIT from Interacoustics



Collect data for Right Anterior, Left Posterior (RALP) and Left Anterior, Right Posterior (LARP) canals, as well as Lateral semicircular canals.



Abnormal results showing multiple canals involved.

The EyeSeeCam vHIT provides quick and objective measurements of the vestibular ocular reflex (VOR). The results allow the healthcare professional to efficiently assess the "dizzy" patient and evaluate if the dizziness is related to a vestibular disorder.

What does vHIT measure?

The vHIT is a measure of the patient's vestibulo-ocular reflex (VOR) in response to head movement. A patient with a healthy vestibular system should be able to keep his eyes focused on a stationary target, even if the head is in motion. This is the purpose of the VOR. In patients with vestibular dysfunction, when the head moves, the eyes will move with the head, requiring a corrective movement back to the target (known as a "catch-up saccade").

EyeSeeCam vHIT captures this abnormal eye movement, displays the head and eye movements simultaneously in real-time, analyzes the data and then provides a simple graphical presentation of the results. EyeSeeCam can be used to measure and display graphical presentation of head versus eye movement for all six semicircular canals (RALP, LARP, Laterals). This information is then used to determine further recommendations for

the care of the patient.



Data Analysis

After data collection, you can see the measurements for instantaneous gain at 40, 60 and 80 ms, as well as velocity regression.

Easily see "catch up" saccades, both overt and covert, as well as spontaneous nystagmus. The EyeSeeSix report provides comprehensive analysis of all canals tested

EyeSeeCam Key Features

- Comprehensive assess presence of spontaneous nystagmus and VOR function of all six semicircular canals with confidence
- Easy guides are provided to help the clinician generate accurate head impulses
- Reliable extremely lightweight, superior goggle design to reduce slippage
- · Flexible can test the left or right eye
- Accurate measures instantaneous gain and velocity regression
- Comprehensive displays overt and covert saccades, gain and 3D graphics
- Has the capability to record and playback videos.

Flexible - switchable camera allows for testing of right or left eye The goggle The EyeSeeCam goggle has been designed specifically with the Head Impulse Test in mind. Its lightweight, nonslip design helps minimize errors caused by goggle slippage, and the ability to perform tests on both left and right eye offers maximum flexibility. · A superior design concept, the industry-leading lightweight head impulse test goggle. USB interface to the computer. No other hardware required. Built-in inertial measurement unit (IMU) for accurate assessment of head movements in all planes. Built-in laser calibration lights for fast and simple calibration, anywhere. Interchangeable ball and socket cameras for testing either eye. High speed camera for superior eye tracking.



Interacoustics a/s

Interacoustics is a world leading diagnostic solutions provider in the field of hearing and balance assessment. We help the professional audiologic world reach new milestones through continuous developments and a constant focus on integration and direct customer value.

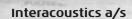
With you at all times

Whenever you purchase audiological equipment with the Interacoustics brand on it, you are not just guaranteed a quality product but also highly trained support personnel with specialized knowledge. We operate in over 100 countries worldwide through a carefully selected network of distributors and service centres to ensure that you receive total support and service.

Product specifications

All technical and hardware specifications concerning the EyeSeeCam vHIT can be downloaded from our website.

Read more at interacoustics.com



Drejervaenget 8 DK-5610 Assens

T +45 6371 3555 F +45 6371 3522

info@interacoustics.com interacoustics.com





ABR/OAE Balance Assessment Fitting Systems Middle Ear Analyzers Audiometers